## **Basic Search Algorithms**

Tsan-sheng Hsu

## 徐讚昇

tshsu@iis.sinica.edu.tw

http://www.iis.sinica.edu.tw/~tshsu

## Abstract

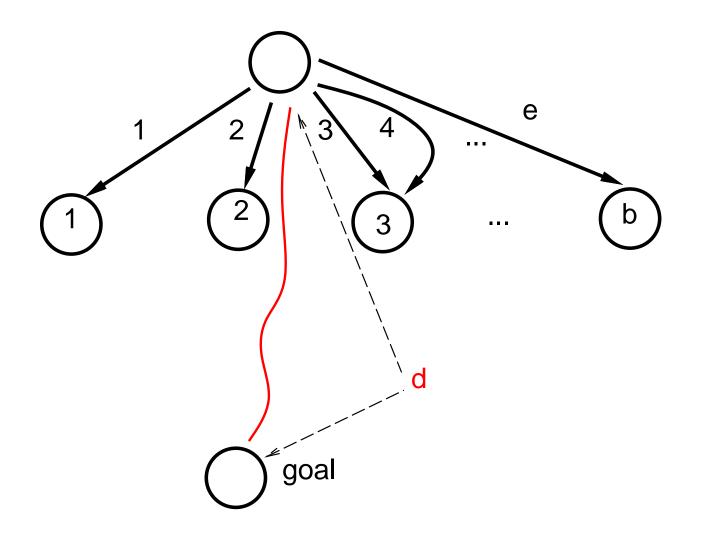
The complexities of various search algorithms are considered in terms of time, space, and cost of the solution paths.

- Systematic brute-force search
  - ▷ Breadth-first search (BFS)
  - ▷ Depth-first search (DFS)
  - ▷ Depth-first Iterative-deepening (DFID)
  - ▷ Bi-directional search
- Heuristic search: best-first search
  - $\triangleright A^* \\ \triangleright IDA^*$
- The issue of storing information in DISK instead of main memory.
- Solving 15-puzzle.

## Definitions

- Node branching factor b: the number of different new states generated from a state.
  - Average node branching factor.
  - Assumed to be a constant here.
- Edge branching factor e: the number of possible new, maybe duplicated, states generated from a state.
  - Average node branching factor.
  - Assumed to be a constant here.
- Depth of a solution d: the shortest length from the initial state to one of the goal states
  - The depth of the root is 0.

## Illustration



## Single-player Game and Search

- A single-player game defines a state space in which goals are hidden.
  - A pre-defined set of possible configurations.
  - An initial configuration and rules of state transitions are given.
  - Once an instance of a game is announced or published there is no way to change its configuration or structure.
  - The puzzle hidden inside an instance of a game is fixed.
- A search program finds a goal state starting from the initial state by exploring states in the state space.
  - Brute-force search
    - ▷ Try each possible state one by one
    - ▶ Need better ways to enumerate all possible states
  - Heuristic search
    - ▶ Use knowledge to cut some states that cannot be solutions

## **Brute-force search**

- A brute-force search is a search algorithm that uses information about
  - the initial state,
  - operators on finding the states adjacent to a state,
  - and a test function whether a goal is reached.
- A "pure" brute-force search program.
  - A state maybe re-visited many times.
- An "intelligent" brute-force search algorithm.
  - Make sure a state will be eventually visited.
  - Make sure a state will be visited a limited number of times.

## A "pure" brute-force search

- A "pure" brute-force search is a brute-force search algorithm that does not care whether a state to be visited has been visited before or not.
- Algorithm Brute-force(N<sub>0</sub>)

{\* do brute-force search from the starting state  $N_0$  \*}

- $current \leftarrow N_0$
- While true do
  - If current is a goal, then return success
  - $\triangleright$  current  $\leftarrow$  a state that current can reach in one step

### Comments

- Very easy to code and use very little memory.
- May take infinite time because there is no guarantee that
  - ▶ a state will be eventually visited.
- If you pick a random next state, then it is called a random walk.
  - ▷ Truly random numbers are hard and expensive to get.

## **Intelligent brute-force search**

### • An "intelligent" brute-force search algorithm.

- Assume S is the set of all possible states
- Use a systematic way to examine each state in S one by one so that
  - ▷ a state is not examined too many times does not have too many duplications;
  - $\triangleright$  it is efficient to find an unvisited state in S.
- Need to know whether a state has been previously visited efficiently.
  - Need some mechanism to "remember" the past behaviors.
    - ▷ Store previously visited states in memory
    - ▷ Use a smart visiting order, say assign a unique index from 0 to S 1, to avoid visiting a state twice where S is the number of distinct states.

### Some notable algorithms.

- Breadth-first search (BFS).
- Depth-first search (DFS) and its variations.
- Depth-first Iterative deepening (DFID).
- Bi-directional search.

## **Breadth-first search (BFS)**

- deeper(N): gives the set of all possible states that can be reached from the state N.
  - It takes at least O(e) time to compute deeper(N).
  - The number of distinct elements in deeper(N) is b.

## • Algorithm BFS( $N_0$ ) {\* do BFS from the starting state $N_0$ \*}

- If the starting state  $N_0$  is a goal state, then return success
- QUEUE\_INIT(Q)
- ENQUEUE $(Q, N_0)$ ;
- While QUEUE\_ÉMPTY(Q) is FALSE do
  - $\triangleright$   $N \leftarrow \text{Dequeue}(Q)$
  - ▷ for each state Z in deeper(N) do if Z is a goal state then return success else ENQUEUE(Q,Z)
- Return fail

# **BFS:** analysis (1/2)

- How to find the path from the starting state to the goal after BFS return success?
  - When a state, other than  $N_0$ , is added, record its parent state N in this state.
  - We can then back trace the path by tracing the parent pointers.

### Space complexity:

•  $O(b^d)$ 

- $\triangleright$  The average number of distinct elements at depth d is  $b^d$ .
- $\triangleright$  We may need to store all distinct elements at depth d in the Queue.

### Time complexity:

- $1 * e + b * e + b^2 * e + b^3 * e + \dots + b^{d-1} * e = (b^d 1) * e/(b 1) = O(b^{d-1} * e)$ , if b is a constant.
  - ▷ For each element N in the Queue, it takes at least O(e) time to find deeper(N).
  - $\triangleright$  It is always true that  $e \geq b$ .

# **BFS**: analysis (2/2)

- Nodes to be considered:
  - Open list: the set of nodes that are in the queue, namely, those to be explored later.
  - **Closed list** (optional): the set of nodes that have been explored.
  - During searching, a node in the open list is first selected, and then explored, and finally placed into the closed list.
- A smart mechanism for the closed list is needed if you want to make sure each node is visited at most once.
  - It needs to keep track of all visited nodes.

▷ 
$$1 + b + b^2 + b^3 + \dots + b^d = (b^{d+1} - 1)/(b - 1) = O(b^d).$$

- Need a good algorithm to check for states in deeper(N) have been visited or not.
  - ⊳ Hash
  - ▷ Binary search
  - $\triangleright \cdots$
- This is not really needed since it won't guarantee to improve the performance because of the extra cost to maintain and compare states in the pool of visited states under the condition that a goal is reachable!

## **BFS: comments**

- Always finds an optimal solution, i.e., one with the smallest possible depth d.
  - Do not need to worry about falling into loops as long as there exists a goal.
    - Need to store nodes that are already visited (closed list) if it is possible to have no solution.
- Most critical drawback: huge space requirement.
  - It is tolerable for an algorithm to be 100 times slower, but not so for one that is 100 times larger.

## **BFS: ideas when there is little memory**

### • What can be done when you do not have enough main memory?

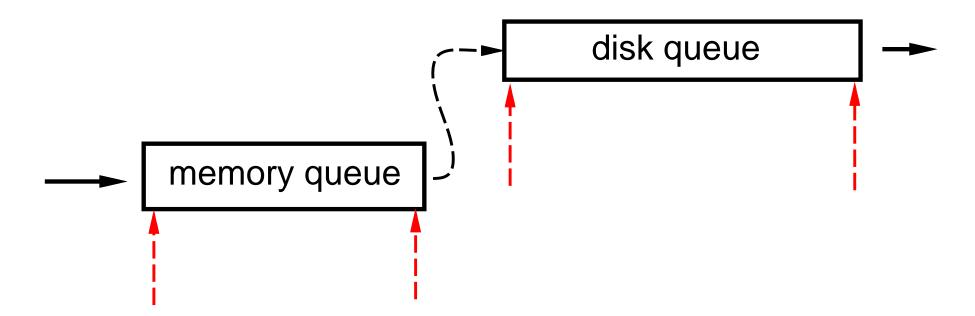
#### • DISK

- ▷ Store states that has been visited before into DISK and maintain them as sorted  $\Rightarrow$  closed list.
- $\triangleright Store the QUEUE into DISK \Rightarrow open list.$
- Memory: buffers
  - $\triangleright Most recently visited nodes \Rightarrow closed list.$
  - $\triangleright$  Candidates of possible newly explored nodes  $\Rightarrow$  open list.
- Merge closed list in memory with the one in DISK when memory is full
- Append the buffer of newly explored nodes (open list) to the QUEUE in DISK when memory is full or QUEUE in DISK is empty.
  - ▶ We only need to know when a newly explored node has been visited or not when it is about to be removed from the QUEUE.
  - ▷ The decision of whether it has been visited or not can be delayed.

## **BFS: disk based**

#### • Algorithm $BFS_{disk}(N_0)$ $\{* \text{ do disk based BFS from the starting state } N_0 * \}$ $\{ * \text{ only show maintaining of open list } * \}$ • If the starting state $N_0$ is a goal state, then return success • QUEUE\_INIT( $Q_d$ ) for nodes to visit in DISK • QUEUE\_INIT $(Q_m)$ for nodes to visit in main memory • ENQUEUE $(Q_d, N_0)$ ; • While (QUEUE\_EMPTY( $Q_d$ ) AND QUEUE\_EMPTY( $Q_m$ )) is FALSE do ▷ If QUEUE\_EMPTY( $Q_d$ ), then { Append states in $Q_m$ to $Q_d$ ; Empty $Q_m$ } $\triangleright$ N $\leftarrow$ DEQUEUE $(Q_d)$ $\triangleright$ for each state Z in deeper(N) do if Z is a goal state then return success else if Z is not visited before then $ENQUEUE(Q_m,Z)$ $\triangleright$ If QUEUE\_FULL( $Q_m$ ), then { Append states in $Q_m$ to $Q_d$ ; Empty $Q_m$ } Return fail

## **Open lists**



## **Disk based algorithms**

When data cannot be loaded into the memory, you need to re-invent algorithms even for tasks that may look simple.

- Batched processing.
  - Accumulate tasks and then try to perform these tasks when they need to.
  - $\triangleright$  Combine tasks into one to save disk I/O time.
  - ▷ Ordered disk accessing patterns.

### Main ideas:

- It is not too slow to read all records of a large file in sequence.
- It is very slow to read every record in a large file in a random order.
- Sorting of data stored on the DISK can be done relatively efficient.
- When two files are sorted, it is cost effective to
  - ▷ compare the difference of them;
  - $\triangleright$  merge them.

# Disk based BFS (1/2)

- States to be visited are already sorted using their depths in ascending order.
  - No extra work is needed.
  - The states are appended according to their depths.
- Implementation of the QUEUE.
  - QUEUE can be stored in one disk file.
  - Newly explored ones are appended at the end of the file.
  - Always retrieve the one at the head of the disk queue.
    - ▷ **lseek** can be used to mark the current head of queue.
    - ▷ Can periodically move the content of the disk queue to the beginning of the file.
    - ▷ Can move the content of the disk queue to the beginning of the file when the disk queue is empty.

A newly explored node will be explored after the current QUEUE is empty.

• property of BFS.

# Disk based BFS (2/2)

- How to find out a newly explored node has been visited before or not if this is desired?
  - Maintain the list of visited nodes on DISK sorted according to some index function on ID's of the nodes.
    - ▷ When the member buffer is full, sort it according to their indexes.
    - Merge the sorted list of newly visited nodes in buffer into the one stored on DISK.
  - We can easily compare two sorted lists and find out the intersection or difference of the two.
    - $\triangleright$  We can easily remove the ones that are already visited before once  $Q_m$  is sorted.
    - $\triangleright$  To revert items in  $Q_m$  back to its the original BFS order, which is needed for persevering the BFS search order, we need to sort again using the original BFS ordering.
- Why we can delay the decision of whether a newly explored node has been visited or not?
  - We only need to know when a newly explored node has been visited or not when it is about to be removed from the QUEUE.
  - The decision of whether it has been visited or not can be delayed.

# **Depth-first search (DFS)**

### next(current, N): returns the state next to the state "current" in deeper(N).

- Assume states in deeper(N) are given a linear order with dummy first and last elements both being *null*, and assume  $current \in deeper(N)$ .
- Assume we can efficiently generate next(current, N) based on "current" and N.

## • Algorithm DFS( $N_0$ ) {\* do DFS from the starting state $N_0$ \*}

- STACK\_INIT( $\hat{S}$ )
- PUSH $(S,(null,N_0))$
- While STACK\_EMPTY(S) is FALSE do
  - $\triangleright (current, N) \leftarrow Pop(S)$
  - $\triangleright \ R \leftarrow next(current, N)$
  - ▷ If *R* is null, then continue {\* all children of *N* are searched \*}
  - $\triangleright$  If R is a goal, then return success
  - ▷ PUSH(S,(R,N))
  - $\triangleright$  If R is already in S, then continue {\* to avoid loops \*}
  - ▷ Can introduce some cut-off depth here in order not to go too deep
  - $\triangleright$  PUSH(S,(null, R)) {\* search deeper \*}
- Return fail

# DFS: analysis (1/2)

### Time complexity:

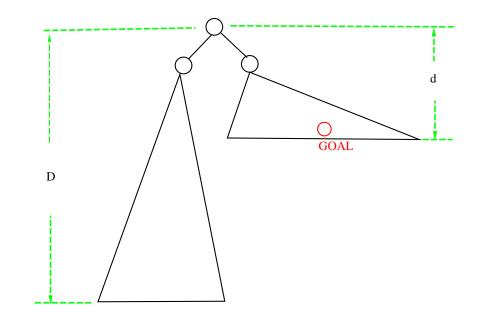
•  $O(e^d)$ 

 $\triangleright The number of possible$  $branches at depth d is <math>e^d$ .

- This is only true when the game tree searched is not skewed.
  - > The leaves of the game tree are all of O(d).
- It can be as bad as  $O(e^D)$  where D is the maximum depth of the tree.

## Space complexity:

- *O*(*d*)
  - ▷ Only need to store the current path in the Stack.
- This is also only true when the tree is not skewed.
- It can be as bad of O(D) where D is the maximum depth of the tree.



# DFS: analysis (2/2)

- open list: STACK
- closed list: visited nodes.
- May need to store the set of visited nodes in order not to visit a node too many times.
  - Methods:
    - ▶ Hash table
    - ▷ Sorted list and then use binary search
    - ▷ Balanced search tree
    - $\triangleright \cdots$
  - This is a real issue in order to get out of a long and wrong branch as fast as you can.
- Solution found may not be optimal.

## **DFS with two Stacks**

- May be complex to implement next(current, N).
- Uses two stacks for DFS.
  - Stack 1: to keep track of the branches to be searched.
    - ▶ When a new node is visited, push all of its children to the stack plus a "null" symbol as a separator.
    - ▷ Pop one if you want to visit the next state.
    - ▶ When a "null" symbol is popped, then we know it is to backtrack from the current node.
    - $\triangleright$  Needs  $O(d \cdot b)$  space.
  - Stack 2: to keep track of the current path.
    - ▷ When a new node is visited, push it into the stack.
    - ▶ When a "null" symbol is found, then we pop a node to indicate "back-track".
    - $\triangleright$  Needs O(d) space.

## DFS with a little bit more space

Algorithm DFS'( $N_0$ ) {\* do DFS from the starting state  $N_0$  \*} {\* uses two stacks and takes  $O(d \cdot b + d)$  space \*}

- STACK\_INIT(S) {\* open list \*}
- STACK\_INIT(P) {\* the current path \*}
- PUSH**(***S*,*N*<sub>0</sub>**)**
- While STACK\_EMPTY(S) is FALSE do
  - *N* ← Pop(*S*)
  - if N is Null then N ← POP(P); continue {\* backtrack \*}
    else PUSH(P,N) {\* search deeper \*}
  - if N is a goal state, then return success
  - PUSH(*S*,*Null*) {\* maker for end of search siblings \*}
  - for each state Z in deeper(N) do

 $\triangleright$  if Z is not in P then PUSH(S,Z) {\* to avoid loops \*}

- Can introduce some cut-off depth here in order not to go too deep
- Return fail

## **DFS: comments**

- If it needs to find the path leading to the goal, you have to store the parent node of each node being visited.
- Without a good cut-off depth, it may not be able to find a solution in time.
- May not find an optimal solution at all.
- Heavily depends on the move ordering.
  - Which one to search first when you have multiple choices for your next move?
- A node can be searched many times.
  - Need to do something, e.g., hashing, to avoid researching too much.
  - Need to balance the effort to memorize and the effort to research.
- Most critical drawback: huge and unpredictable time complexity.

## **DFS:** when there is little memory

- Difficult to implement a STACK on a DISK so far if the STACK is too large to be fit into the main memory.
  - The size of a stack (open list) won't be too large normally.
  - The size of the closed list can be huge.
- We need to decide instantly whether a node has been visited before or not.
  - The decision of whether a node has been visited or not cannot be delayed.
    - ▶ Batch processing is not working here.
    - ▷ It may take too much time to handle a disk based hash table.
- Use data compression and/or bit-operation techniques to store as many visited nodes as possible.
  - Some nodes maybe visit again and again.
  - Need a good heuristic to store the most frequently visited nodes.
    - ▶ Avoid swapping too often.

## **DFS** with a depth limit

- **Do DFS from the starting state**  $N_0$  without exceeding a given depth limit.
  - length(root, y): the number of edges visited from the root node root to the node y during DFS searching.
- Algorithm DFS<sub>depth</sub>(N<sub>0</sub>, limit)
  - STACK\_INIT(S)
  - $PUSH(S,(null, N_0))$  where  $N_0$  is the initial state
  - While STACK\_EMPTY(S) is FALSE do
    - $\triangleright$  (current, N)  $\leftarrow$  Pop(S)
    - $\triangleright \ R \leftarrow next(current, N)$
    - $\triangleright$  If R is a goal, then return success
    - $\triangleright$  If R is null, then continue {\* all children of N are searched \*}
    - ▷ PUSH(S,(R, N))
    - $\triangleright$  If length $(N_0, R) > limit$ , then continue {\* cut off \*}
    - $\triangleright$  If R is already in S, then continue {\* to avoid loops \*}
    - $\triangleright$  PUSH(S,(null, R)) {\* search deeper \*}
  - Return fail

# **Depth-first iterative-deepening (DFID)**

- DFS<sub>depth</sub>(N, current\_limit): DFS from the starting state N and with a depth cut off at the depth current\_limit.
- Algorithm DFID(N<sub>0</sub>,cut\_off\_depth) {\* do DFID from the starting state N<sub>0</sub> with a depth limit cut\_off\_depth \*}
  - $current\_limit \leftarrow 0$
  - While  $current\_limit < cut\_off\_depth$  do

    - $\triangleright \ current\_limit \leftarrow current\_limit + 1$
  - Return fail

## Space complexity:

• O(d)

# Time complexity of DFID (1/2)

### • The branches at depth i are generated d - i + 1 times.

- There are  $e^i$  branches at depth i.
- Total number of branches visited M(e,d) is

$$\begin{array}{l} (d+1)e^0 + de^1 + (d-1)e^2 + \dots + 2e^{d-1} + e^d \\ = e^d(1+2e^{-1}+3e^{-2}+\dots + (d+1)e^{-d}) \\ \leq e^d(1-1/e)^{-2} \ \text{if} \ e > 1 \end{array}$$

### Analysis:

- ▷  $(1-x)^{-2} = 1/(1-2x+x^2) = 1+2x+3x^2+\dots+kx^{k-1}+(k+1)x^k+\dots$ ▷ if  $x \ge 0$ ,  $(k+1)x^k+(k+2)x^{k+1}\dots\ge 0$ .
- ▷ Hence  $1 + 2x + 3x^2 + \dots + kx^{k-1} \le (1-x)^{-2}$ , if  $0 \le x$ .

# Time complexity of DFID (2/2)

- Let M(e,d) be the total number of branches visited by DFID with an edge branching factor of e and depth d.

• Examples:

• When 
$$e = 2$$
,  $M(e, d) \le 4e^d$ .

- When e = 3,  $M(e, d) \le 9/4e^d$ .
- When e = 4,  $M(e, d) \le 16/9e^d$ .
- When e = 5,  $M(e, d) \le 25/16e^d < 1.57e^d$ .
- • •
- When e = 30,  $M(e, d) \le 900/841e^d < 1.071e^d$ .

•  $M(e,d) = O(e^d)$  with a small constant factor when e is sufficiently large.

## **DFID: comments**

- No need to worry about a good cut-off depth as in DFS.
- Still need a mechanism to decide instantly whether a node has been visited before or not.
- Good for a tournament situation where each move needs to be made in a limited amount of time.
- **Q**:
  - ▶ Does DFID always find an optimal solution?
  - ▶ How about BFID?

# DFS with depth limit and direction (1/2)

- Two refined service routines when direction of the search is considered:
  - $DFS_{dir}(B, G, successor, i)$ : DFS with the set of starting states B, goal states G, successor function and depth limit i.
  - $next_{dir}(current, successor, N)$ : returns the state next to the state "current" in successor(N).

### In the above two routines:

- successor is deeper for forward searching
- successor is prev for backward searching

### Note:

- Given a state N, prev(N) gives all states that can reach N in one step.
- Given a state N, deeper(N) gives the set of all possible states that N can reach in one step.

## DFS with depth limit and direction (2/2)

- DFS<sub>dir</sub>(B, G, successor, i): DFS with the set of starting states B, goal states G, successor function and depth limit i.
- Algorithm  $DFS_{dir}(B, G, successor, limit)$ 
  - STACK\_INIT(S)
  - For each possible starting state t in B do
    - ▶ PUSH(S,(null, t))
  - While STACK\_EMPTY(S) is FALSE do
    - $\triangleright$  (current, N)  $\leftarrow$  POP(S)
    - $\triangleright$   $R \leftarrow next_{dir}(current, successor, N)$
    - $\triangleright$  If R is a goal in G, then return success
    - $\triangleright$  If R is null, then continue {\* all children of N are searched \*}
    - ▷ PUSH(S,(R,N))
    - $\triangleright If length(B, R) > limit, then continue \{* cut off *\}$
    - $\triangleright$  If R is already in S, then continue {\* to avoid loops \*}
    - $\triangleright$  PUSH(S,(null, R)) {\* search deeper \*}
  - Return fail

# Note length(B, x) is the length of a shortest path between the state x and a state in B.

## **Bi-directional search**

### Combined with iterative-deepening.

#### • DFS<sub>dir</sub>(B, G, successor, i): DFS with the set of starting states B goal states C successor function and donth limit i

- B, goal states G, successor function and depth limit i.
  - successor is deeper for forward searching
  - successor is prev for backward searching

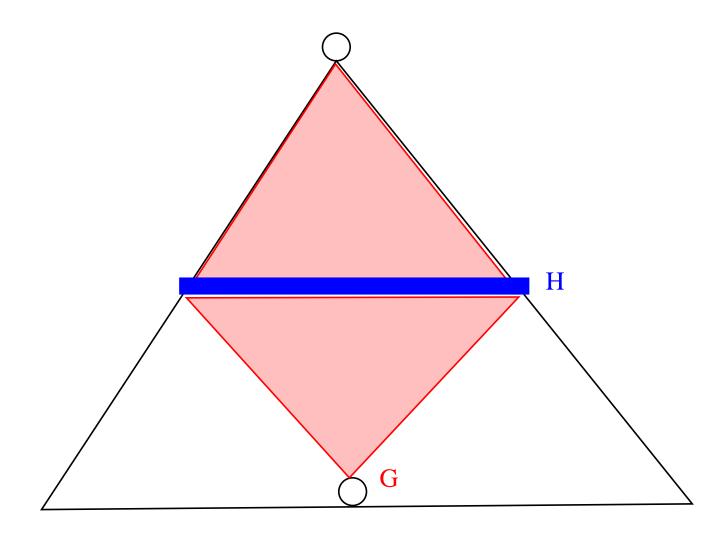
 $\triangleright$  Given a state  $S_i$ ,  $prev(S_i)$  gives all states that can reach  $S_i$  in one step.

## Algorithm BDS(N<sub>0</sub>,cut\_off\_depth)

- $current\_limit \leftarrow 0$
- while  $current\_limit < cut\_off\_depth$  do
  - b if DFS<sub>dir</sub>({N<sub>0</sub>}, G, deeper, current\_limit) returns success, then return success {\* forward searching \*} else store all states at depth = current\_limit in an area H
  - ▷ if DFS<sub>dir</sub>(G, H, prev, current\_limit) returns success, then return success {\* backward searching \*}
  - ▷ if DFS<sub>dir</sub>(G, H, prev, current\_limit + 1) returns success, then return success {\* in case the optimal solution is odd-lengthed \*}
  - $\triangleright \ current\_limit \leftarrow current\_limit + 1$
- return fail

# - Backward searching at depth $= current\_limit + 1$ is needed to find odd-lengthed optimal solutions.

## **Bi-directional search: Example**



## **Bi-directional search: analysis**

### Time complexity:

•  $O(e^{d/2})$ 

## Space complexity:

•  $O(e^{d/2})$ : needed to store the half-way meeting points H.

### Comments:

- Run well in practice.
- Depth of the solution is expected to be the same for a normal unidirectional search, however the number of nodes visited is greatly reduced.
- Pay the price of storing solutions at half depth.
- Need to know how to enumerate the set of goals.
- Trade off between time and space.
  - ▶ What can be stored on DISK?
  - ▷ What operations can be batched?
- Q:
- ▶ How about using BFS in forward searching?
- ▶ How about using BFS in backward searching?
- ▶ How about using BFS in both directions?

## Heuristic search

- Heuristics: criteria, methods, or principles for deciding which among several alternative courses of actions promises to be the most effective in order to achieve some goal [Judea Pearl 1984].
  - Need to be simple and effective in discriminate correctly between good and bad choices.
- A heuristic search is a search algorithm that uses information about
  - the initial state,
  - operators on finding the states adjacent to a state,
  - a test function whether a goal is reached, and
  - heuristics to pick the next state to explore.
- A "good" heuristic search algorithm:
  - States that are not likely leading to the goals will not be explored further.

 $\triangleright$  A state is cut or pruned.

• States are explored in an order that are according to their likelihood of leading to the goals  $\rightarrow$  good move ordering.

### Heuristic search: A\*

- Combining DFID with best first heuristic search such as A\*.
- A\* search: branch and bound with a lower-bound estimation.
- Algorithm A\*(N<sub>0</sub>)
  - PRIORITY\_QUEUE\_INIT(PQ) to store partial paths with keys being the costs of the paths.
    - ▶ Paths in PQ are sorted according to their current costs plus a lower bound on the remaining distances.
  - ENPRIORITY\_QUEUE( $PQ, P_0$ ) where  $P_0$  is the path from  $N_0$  to  $N_0$ .
  - While  $PRIORITY_QUEUE\_EMPTY(PQ)$  is FALSE do
    - $\triangleright \qquad P \leftarrow \text{DePriority_Queue}(PQ)$
    - $\triangleright$  11: If *P* reaches a goal, then return success
    - ▶ 12: Find extended paths from *P* by extending one step
    - $\triangleright \qquad \text{for each path } P' \text{ formed by adding a state } N \text{ reachable from } P \text{ do}$
    - $\triangleright \qquad If N has not been visited before, then ENPRIORITY_QUEUE(<math>PQ, P'$ )
    - ▶ 15: else if N has been visited from a path P'' with a larger cost, PRIORITY\_QUEUE\_REMOVE(PQ, P'')ENPRIORITY\_QUEUE(PQ, P')
  - Return fail

## **A**<sup>\*</sup> algorithm: discussions

- When a path is inserted, namely at Line 15, check for whether it has reached some nodes that have been visited before.
  - It may take a huge space and a clever algorithm to implement an efficient Priority Queue.
  - It may need a clever data structure to efficiently check for possible duplications.
    - ▷ **Open list:** a PQ to store those partial paths, with costs, that can be further explored.
    - ▷ Closed list: a data structure to store all visited nodes with the least cost leading to it from the starting state.
    - ▷ Check for duplicated visits in the closed list only.
    - ▶ A newly expanded node is inserted only if either it has never been visited before, or being visited, but along a path of larger cost.

#### Checking of the termination condition:

- We need to check for whether a goal is found only when a path is popped from the PQ, i.e., at Line 11.
- We cannot check for whether a goal is found when a path is generated and inserted into the PQ, i.e., at Line 12.
  - ▶ We will not be able find the optimal solution if we do the checking at Line 12.

# Cost function (1/2)

### • Cost function:

- Given a path P,
  - $\triangleright$  let g(P) be the current cost of P;
  - $\triangleright$  let h(P) be the estimation of remaining, or heuristic cost of P;
  - $\triangleright$  f(P) = g(P) + h(P) is the cost function.
- How to find a good h() is the key of an  $A^*$  algorithm?
- It is known that if h() never overestimates the actual cost to the goal (this is called admissible), then A<sup>\*</sup> always finds an optimal solution.
  - $\triangleright$  Q: How to prove this?
- Note: If h() is admissible and P reaches the goal, then h(P) = 0 and f(P) = g(P).
- Need an lower bound estimation that is as large as possible.
- Can design the cost function so that A\* emulates the behavior of other search routines.

# Cost function (2/2)

- Assume all costs are positive, there is no need to check for falling into a loop.
- It consumes a lot of memory to record the set of visited nodes (closed list) which is needed to improve the efficiency.
- It also consume a lot of memory to store the PQ, namely open list.
- **Q**:
- ▷ What disk based techniques can be used?
- $\triangleright$  Why do we need a non-trivial h(P) that is admissible?
- ▶ How to design an admissible cost function?

## **DFS** with a threshold

- DFS<sub>cost</sub>(N, f, threshold) is a version of DFS with a starting state N and a cost function f that cuts off a path when its cost is more than a given threshold.
  - $DFS_{depth}(N, cut\_off\_depth)$  is a special version of  $DFS_{cost}(N, f, threshold)$ .
- Algorithm DFS<sub>cost</sub>(N<sub>0</sub>, f, threshold)
  - STACK\_INIT(S)
  - $PUSH(S,(null, N_0))$  where  $N_0$  is the initial state
  - While STACK\_EMPTY(S) is FALSE do
    - $\triangleright (current, N) \leftarrow POP(S)$
    - $\triangleright \ R \leftarrow next(current, N) \ \{* \ pick \ a \ good \ move \ ordering \ here \ * \}$
    - $\triangleright$  If R = null, then continue {\* all children of N are searched \*}
    - ▷ PUSH(S,(R,N))
    - $\triangleright$  Let *P* be the path from  $N_0$  to *R*
    - $\triangleright \ \textit{If} \ f(P) > threshold, \ \textit{then continue} \ \textit{\{* cut off *\}}$
    - ▷ If *R* is a goal, then return success {\* Goal is found! \*}
    - $\triangleright$  If R is already in S, then continue {\* to avoid loops \*}
    - $\triangleright$  PUSH(S,(null, R)) {\* search deeper \*}
  - Return fail

# How to pick a good move ordering (1/2)

- Instead of just using next(current, N) to find the next unvisited neighbors of N with the information of the last visited node being current, we do the followings.
  - Use a routine to order the neighbors of N so that it is always the case the neighbors are visited from low cost to high cost.
    - $\triangleright$  Let this routine be next1(current, N).
  - Note we still need dummy first and last elements which are represented as *null*.

# How to pick a good move ordering (2/2)

### Algorithm DFS1<sub>cost</sub>(N<sub>0</sub>, f, threshold)

- STACK\_INIT(S)
- $PUSH(S,(null, N_0))$  where  $N_0$  is the initial state
- While STACK\_EMPTY(S) is FALSE do
  - $\triangleright (current, N) \leftarrow Pop(S)$
  - $\triangleright \ R \leftarrow next1(current, N)$
  - $\triangleright$  If R = null, then continue {\* all children of N are searched \*}
  - ▷ PUSH(S,(R,N))
  - $\triangleright$  Let *P* be the path from  $N_0$  to *R*
  - $\triangleright \ \textit{If} \ f(P) > threshold, \ \textit{then continue} \ \textit{\{* cut off *\}}$
  - ▷ If *R* is a goal, then return success {\* Goal is found! \*}
  - $\triangleright$  If R is already in S, then continue {\* to avoid loops \*}
  - $\triangleright$  PUSH(S,(null, R)) {\* search deeper \*}
- Return fail

## How to in-cooperate ideas from $\mathbf{A}^*$

#### Instead of using a stack in DFS<sub>cost</sub>, use a priority queue.

#### Algorithm DFS2<sub>cost</sub>(N<sub>0</sub>, f, threshold)

- PRIORITY\_QUEUE\_INIT (PQ) with keys f(P) where P is the path from  $N_0$  to the state stored
- ENPRIORITY\_QUEUE(PQ,  $(null, N_0)$ )
- While PRIORITY\_QUEUE\_ÈMPTY( $\hat{PQ}$ ) is FALSE do
  - $\triangleright (current, N) \leftarrow \text{DePriority_Queue}(PQ)$
  - $\triangleright \ R \leftarrow next1(current, N)$
  - $\triangleright$  If R = null, then continue {\* all children of N are searched \*}
  - ▷ ENPRIORITY\_QUEUE(PQ,(R, N))
  - $\triangleright$  Let *P* be the path from  $N_0$  to *R*
  - $\triangleright \ \textit{If} \ f(P) > threshold, \ \textit{then continue} \ \textit{\{* cut off *\}}$
  - ▷ If *R* is a goal, then return success {\* Goal is found! \*}
  - $\triangleright$  If R is already in PQ, then continue {\* to avoid loops \*}
  - $\triangleright \text{ ENPRIORITY_QUEUE}(PQ,(null,R)) \{* \text{ search deeper } *\}$
- Return fail

## **DFS1** and **DFS2**

### DFS1

• Using a best-first or greedy approach to pick the next child to explore.

DFS2

- It may be costly to maintain a priority queue as in the case of A\*.
- Similar to A<sup>\*</sup>, globally pick the next path to explore.
- Similar to DFS1, using a best-first or greedy approach to pick the next child to explore.

## $IDA^* = DFID + A^*$

- DFS<sub>cost</sub>(N, f, threshold) is a version of DFS with a starting state N and a cost function f that cuts off a path when its cost is more than a given threshold.
- IDA\*: iterative-deepening A\*
- Algorithm IDA\*(N<sub>0</sub>, threshold)
  - $threshold \leftarrow h(null)$
  - While *threshold* is reasonable do
    - $\triangleright DFS_{cost}(N_0, g + h(), threshold) \\ \{* Can also use DFS1_{cost} or DFS2_{cost} here * \}$
    - If the goal is found, then return success
    - $\triangleright$  threshold  $\leftarrow$  the least g(P) + h(P) cost among all paths P being cut
  - Return fail

## **IDA\*: comments**

- IDA\* does not need to use a priority queue as in the case of A\* if DFS2() is not used.
  - IDA\* without using DFS2() is optimal in terms of solution cost, time, and space over the class of admissible best-first searches on a tree.
- Issues in updating threshold.
  - Increase too little: re-search too often.
  - Increase too large: cut off too little.
  - Q: How to guarantee optimal solutions are not cut?
    - It can be proved, as in the case of A\*, that given an admissible cost function, IDA\* will find an optimal solution, i.e., one with the least cost, if one exists.
- Cost function is the knowledge used in searching.
- Combine knowledge and search!
- Need to balance the amount of time spent in realizing knowledge and the time used in searching.

# 15 puzzle (1/2)

#### Introduction of the game:

- 15 tiles in a 4\*4 square with numbers from 1 to 15.
- One empty cell.
- A tile can be slid horizontally or vertically into an empty cell.
- From an initial position, slide the tiles into a goal position.

### Examples:

• Initial position:

10	8		12
3	7	6	2
1	14	4	11
15	13	9	5

1	2	3	4
5	6	7	8
9	10	11	12
13	14	15	

# 15 puzzle (2/2)

- Total number of positions:  $16! = 20,922,789,888,000 \le 2.1 * 10^{13}$ .
  - It is feasible, in terms of computation time, to enumerate all possible positions, since 2007.
    - ▷ Can use DFS or DFID now.
    - ▷ Need to avoid falling into loops or re-visit a node too many times.
  - It is still too large to store all possible positions in main memory now (2016).
    - ▷ Cannot use BFS efficiently even now.
    - ▶ Maybe difficult to find an optimal solution.
    - ▷ Maybe able to use disk based BFS.

# **Solving 15 puzzles**

- Using DEC 2060 a 1-MIPS machine (year 1985): solved the 15 puzzle problem within 30 CPU minutes for all testing positions, generating over 1.5 million nodes per minute.
  - The average solution length was 53 moves.
  - The maximum was 66 moves.
  - IDA\* generated more nodes than A\*, but ran faster due to less overhead per node.
- Note: Intel Core i7 5960X has 8 cores (year 2014) and is rated at 238,310 MIPS and ARM Cortex A7 has upto 4 cores (year 2011) and is rated at 2,850 MIPS.
- Heuristics used:
  - g(P): the number of moves made so far.
  - h(P): the Manhattan distance between the current board and the goal position.
    - ▷ Suppose a tile is currently at (i, j) and its goal is at (i', j'), then the Manhattan distance for this tile is |i i'| + |j j'|.
    - ▶ The Manhattan distance between a position and a goal position is the sum of the Manhattan distance of every tile.
    - $\triangleright$  h(P) is admissible.

### What else can be done?

- Bi-directional search and IDA\*?
  - How to design a good and non-trivial heuristic function?
- How to find an optimal solution?
- How to get a better move ordering in DFS?
- Balancing in resource allocation:
  - The efforts to memorize past results versus the amount of efforts to search again.
  - The efforts to compute a better heuristic, i.e., the cost function.
  - The amount of resources spent in implementing a better heuristic and the amount of resources spent in searching.
- Search in parallel.
- More techniques for disk based algorithms.
- Q: Can these techniques be applied to two-person games?

## **References and further readings**

- Judea Pearl. Heuristics: Intelligent search strategies for computer problem solving. Addison-Wesley, 1984.
- \* R. E. Korf. Depth-first iterative-deepening: An optimal admissible tree search. *Artificial Intelligence*, 27:97–109, 1985.
- R. E. Korf and P. Schultze. Large-scale, parallel breadth-first search. *Proceedings of AAAI*, 1380–1385, 2005.
- R. E. Korf. Linear-time disk-based implicit graph search, JACM, 55:26-1–26-40, 2008.