# Scout and NegaScout

Tsan-sheng Hsu

徐讚昇

tshsu@iis.sinica.edu.tw

http://www.iis.sinica.edu.tw/~tshsu

### **Abstract**

- It looks like alpha-beta pruning is the best we can do for an exact generic searching procedure.
  - What else can be done generically?
  - Alpha-beta pruning follows basically the "intelligent" searching behaviors used by human when domain knowledge is not involved.
  - Can we find some other "intelligent" behaviors used by human during searching?
- Intuition: MAX node.
  - Suppose we know currently we have a way to gain at least 300 points at the first branch.
  - If there is an efficient way to know the second branch is at most gaining 300 points, then there is no need to search the second branch in detail.
    - ▶ Alpha-beta cut algorithm is one way to make sure of this by returning an exact value.
    - ▶ Is there a way to search a tree by only returning a bound?
    - ▶ Is searching with a bound faster than searching exactly?
- Similar intuition holds for a MIN node.

## **SCOUT** procedure

- It may be possible to verify whether the value of a branch is greater than a value v or not in a way that is faster than knowing its exact value [Judea Pearl 1980].
- High level idea:
  - While searching a branch  $T_i$  of a MAX node, if we have already obtained a lower bound  $v_\ell$ .
    - $\triangleright$  First TEST whether it is possible for  $T_i$  to return something greater than  $v_\ell$ .
    - $\triangleright$  If FALSE, then there is no need to search  $T_i$ .
      - $\Rightarrow$  This is called fails the test.
    - $\triangleright$  If TRUE, then search  $T_i$ .
      - $\Rightarrow$  This is called passes the test.
  - While searching a branch  $T_j$  of a MIN node, if we have already obtained an upper bound  $v_u$ 
    - $\triangleright$  First TEST whether it is possible for  $T_j$  to return something smaller than  $v_u$ .
    - ightharpoonup If FALSE, then there is no need to search  $T_j$ .
      - $\Rightarrow$  This is called fails the test.
    - $\triangleright$  If TRUE, then search  $T_i$ .
      - $\Rightarrow$  This is called passes the test.

### How to TEST > v

```
procedure TEST_{>}(position p, value v)
  // test whether the value of the branch at p is > v
• determine the successor positions p_1, \ldots, p_b of p
• if b=0, then // terminal
     \triangleright if f(p) > v then // f(): evaluating function
            return TRUE
     ▶ else return FALSE
if p is a MAX node, then
      • for i := 1 to b do

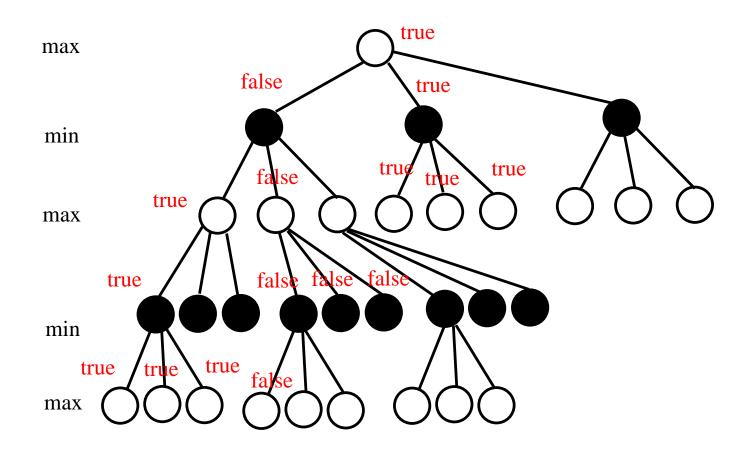
ightharpoonup if TEST_{>}(p_i, v) is TRUE, then
                  return TRUE // succeed if a branch is > v
      • return FALSE // fail only if all branches \leq v
if p is a MIN node, then
      • for i := 1 to b do
            \triangleright if TEST_{>}(p_i, v) is FALSE, then
                  return FALSE // fail if a branch is \leq v
      • return TRUE // succeed only if all branches are > v
```

### How to TEST < v

```
procedure TEST_{<}(position p, value v)
  // test whether the value of the branch at p is < v
• determine the successor positions p_1, \ldots, p_b of p
• if b=0, then // terminal
     \triangleright if f(p) < v then // f(): evaluating function
            return TRUE
      ▶ else return FALSE
if p is a MAX node, then
      • for i := 1 to b do
            \triangleright if TEST<sub><</sub>(p_i, v) is FALSE, then
                  return FALSE // fail if a branch is \geq v
      • return TRUE // succeed only if all branches < v
if p is a MIN node, then
      • for i := 1 to b do

ightharpoonup if TEST_{<}(p_i, v) is TRUE, then
                  return TRUE // succeed if a branch is < v
      • return FALSE // fail only if all branches are \geq v
```

# **Illustration of TEST**>



## **Short circuit operations for TEST**>

#### For a MAX node:

- if a branch is TRUE, then there is no need to do further testing;
- if a branch is FALSE, then we need to do more testing on other branches.
- It is better to test branches with better probabilities of being TRUE first.

#### For a MIN node:

- if a branch is FALSE, then there is no need to do further testing;
- if a branch is TRUE, then we need to do more testing on other branches.
- It is better to test branches with better probabilities of being FALSE first.

## How to TEST — Discussions

■ Sometimes it may be needed to test for " $\geq v$ ", or " $\leq v$ ".

• TEST
$$_>(p,v)$$
 is TRUE  $\equiv$  TEST $_\le(p,v)$  is FALSE  
• TEST $_>(p,v)$  is FALSE  $\equiv$  TEST $_\le(p,v)$  is TRUE  
• TEST $_<(p,v)$  is TRUE  $\equiv$  TEST $_\ge(p,v)$  is FALSE  
• TEST $_<(p,v)$  is FALSE  $\equiv$  TEST $_>(p,v)$  is TRUE

- Practical consideration:
  - Set a depth limit and evaluate the position's value when the limit is reached.

## Main SCOUT procedure

### **Algorithm SCOUT**(position p)

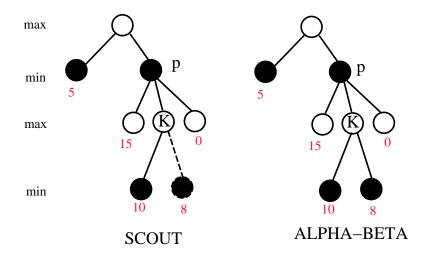
- determine the successor positions  $p_1, \ldots, p_b$
- if b = 0, then return f(p)
- else  $v = SCOUT(p_1)$  // SCOUT the first branch
- if p is a MAX node
  - for i := 2 to b do
    - $\triangleright$  if  $TEST_{>}(p_i, v)$  is TRUE, // TEST first for the rest of the branches then  $v = SCOUT(p_i)$  // find the value of this branch if it can be > v
- if p is a MIN node
  - for i := 2 to b do
    - $\triangleright$  if  $TEST_{<}(p_i, v)$  is TRUE, // TEST first for the rest of the branches then  $v = SCOUT(p_i)$  // find the value of this branch if it can be < v
- lacksquare return v

# Discussions for SCOUT (1/3)

- Note that v is the current best value at any moment.
- MAX node:
  - For any i > 1, if TEST $_{>}(p_i, v)$  is TRUE,
    - $\triangleright$  then the value returned by  $SCOUT(p_i)$  must be greater than v.
  - We say the  $p_i$  passes the test if TEST<sub>></sub>( $p_i$ , v) is TRUE.
- MIN node:
  - For any i > 1, if TEST $_{<}(p_i, v)$  is TRUE,
    - $\triangleright$  then the value returned by  $SCOUT(p_i)$  must be smaller than v.
  - We say the  $p_i$  passes the test if TEST<sub><</sub> $(p_i, v)$  is TRUE.

# Discussions for SCOUT (2/3)

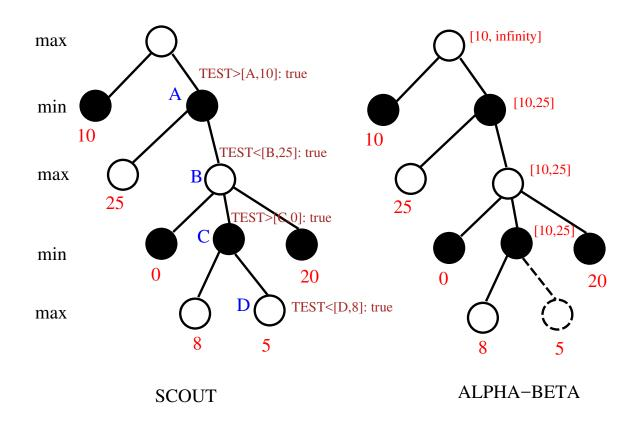
 TEST which is called by SCOUT may visit less nodes than that of alpha-beta.



- Assume TEST $_{>}(p,5)$  is called by the root after the first branch of the root is evaluated.
  - $\triangleright$  It calls TEST<sub>></sub>(K,5) which skips K's second branch.
  - $ightharpoonup TEST_{>}(p,5)$  is FALSE, i.e., fails the test, after returning from the 3rd branch.
  - $\triangleright$  No need to do SCOUT for the branch rooted p.
- Alpha-beta needs to visit K's second branch.

# Discussions for SCOUT (3/3)

SCOUT may pay many visits to a node that is cut off by alpha-beta.



# Number of nodes visited (1/4)

- ullet For TEST to return TRUE for a subtree T, it needs to evaluate at least
  - $\triangleright$  one child for a MAX node in T, and
  - $\triangleright$  and all of the children for a MIN node in T.
  - ▶ If T has a fixed branching factor b and uniform depth b, the number of nodes evaluated is  $\Omega(b^{\ell/2})$  where  $\ell$  is the depth of the tree.
- For TEST to return FALSE for a subtree T, it needs to evaluate at least
  - $\triangleright$  one child for a MIN node in T, and
  - $\triangleright$  and all of the children for a MAX node in T.
  - ▶ If T has a fixed branching factor b and uniform depth b, the number of nodes evaluated is  $\Omega(b^{\ell/2})$ .

# Number of nodes visited (2/4)

- Assumptions:
  - Assume a full complete b-ary tree with depth  $\ell$  where  $\ell$  is even.
  - The depth of the root, which is a MAX node, is 0.
- The total number of nodes in the tree is  $\frac{b^{\ell+1}-1}{b-1}$ .
- $H_1$ : the minimum number of nodes visited by TEST when it returns TRUE.

$$H_{1} = 1 + 1 + b + b + b^{2} + b^{2} + b^{3} + b^{3} + \dots + b^{\ell/2-1} + b^{\ell/2-1} + b^{\ell/2}$$

$$= 2 \cdot (b^{0} + b^{1} + \dots + b^{\ell/2}) - b^{\ell/2}$$

$$= 2 \cdot \frac{b^{\ell/2+1} - 1}{b-1} - b^{\ell/2}$$

# Number of nodes visited (3/4)

#### Assumptions:

- Assume a full complete b-ary tree with depth  $\ell$  where  $\ell$  is even.
- The depth of the root, which is a MAX node, is 0.
- $H_2$ : the minimum number of nodes visited by alpha-beta.

$$H_{2} = \sum_{i=0}^{\ell} (b^{\lceil i/2 \rceil} + b^{\lfloor i/2 \rfloor} - 1)$$

$$= \sum_{i=0}^{\ell} b^{\lceil i/2 \rceil} + \sum_{i=0}^{\ell} b^{\lfloor i/2 \rfloor} - (\ell + 1)$$

$$= \sum_{i=0}^{\ell} b^{\lceil i/2 \rceil} + H_{1} - (\ell + 1)$$

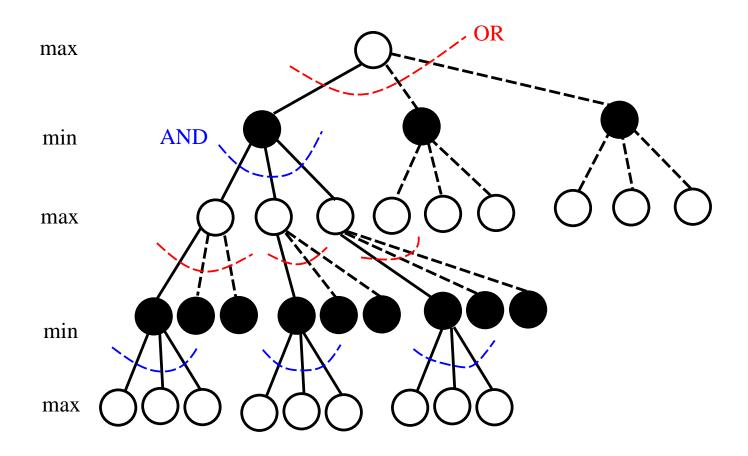
$$= (1 + b + b + \dots + b^{\ell/2 - 1} + b^{\ell/2} + b^{\ell/2}) + H_{1} - (\ell + 1)$$

$$= (H_{1} - 1 + b^{\ell/2} - b^{\ell/2 - 1}) + H_{1} - (\ell + 1)$$

$$= 2 \cdot H_{1} + b^{\ell/2} - b^{\ell/2 - 1} - (\ell + 2)$$

$$\sim (2.x) \cdot H_{1}$$

# Number of nodes visited (4/4)



## **Comparisons**

- When the first branch of a node has the best value, then TEST scans the tree fast.
  - The best value of the first i-1 branches is used to test whether the ith branch needs to be searched exactly.
  - If the value of the first i-1 branches of the root is better than the value of ith branch, then we do not have to evaluate exactly for the ith branch.
- Compared to alpha-beta pruning whose cut off comes from bounds of search windows.
  - It is possible to have some cut-off for alpha-beta as long as there are some relative move orderings are "good."
    - ▶ The moving orders of your children and the children of your ancestor who is odd level up decide a cut-off.
  - The search bound is updated during the searching.
    - ▶ Sometimes, a deep alpha-beta cut-off occurs because a bound found from your ancestor a distance away.

# Performance of SCOUT (1/2)

- A node may be visited more than once.
  - First visit is to TEST.
  - Second visit is to SCOUT.
    - During SCOUT, it may be TESTed with a different value.
  - Q: Can information obtained in the first search be used in the second search?
- SCOUT is a recursive procedure.
  - A node in a branch that is not the first child of a node with a depth of  $\ell$ .
    - ▶ Note that the depth of the root is defined to be 0.
    - ▶ Every ancestor of you may initiate a TEST to visit you.
    - $\triangleright$  It can be visited  $\ell$  times by TEST.

# Performance of SCOUT (2/2)

- Show great improvements on depth > 3 for games with small branching factors.
  - It traverses most of the nodes without evaluating them preciously.
  - Few subtrees remained to be revisited to compute their exact mini-max values.
- Experimental data on the game of Kalah show [UCLA Tech Rep UCLA-ENG-80-17, Noe 1980]:
  - SCOUT favors "skinny" game trees, that are game trees with high depth-to-width ratios.
  - On depth = 5, it saves over 40% of time.
  - Maybe bad for games with a large branching factor.
  - Move ordering is very important.
    - ▶ The first branch, if is good, offers a great chance of pruning further branches.

## Alpha-beta revisited

- In an alpha-beta search with a window [alpha,beta]:
  - Failed-high means it returns a value that is larger than or equal to its upper bound beta.
  - Failed-low means it returns a value that is smaller than or equal to its lower bound alpha.
- Null or Zero window search:
  - Using alpha-beta search with the window [m, m+1].
  - The result can be either failed-high or failed-low.
  - Failed-high means the return value is at least m+1.
    - $\triangleright$  Equivalent to TEST<sub>></sub>(p,m) is TRUE.
  - Failed-low means the return value is at most m.
    - $\triangleright$  Equivalent to TEST<sub>></sub>(p,m) is FALSE.
- The above argument works for the original, fail hard and fail soft versions of the alpha-beta algorithm.

### Behaviors of Null window search

- When  $F3'(p, m, m+1, \infty)$  returns m+1:
  - for the MAX node p, returns immediately after the first child  $p_i$ , namely the smallest index i, the value m+1.
  - for the MIN node  $p_i$ , every child  $p_{i,j}$  returns m+1
  - for each MAX node  $p_{i,j}$ , returns immediately after the first child  $r_{i,j,k}$ , namely the smallest index k, the value m+1.

• . . .

- Exactly like the OR-AND tree shown in TEST<sub>></sub> when TEST is passed.
- We can observe similar behaviors when  $F3'(p,m,m+1,\infty)$  returns m as if TEST is failed.

# Alpha-Beta + Scout

#### Intuition:

- Try to incooperate SCOUT and alpha-beta together.
- The searching window of alpha-beta if properly set can be used as TEST in SCOUT.
- Using a searching window is better than using a single bound as in SCOUT.
- Can also apply alpha-beta cut if it applies.
- Modifications to the SCOUT algorithm:
  - Traverse the tree with two bounds as the alpha-beta procedure does.
    - ▶ A searching window.
    - ▶ Use the current best bound to guide the value used in TEST.
  - Use a fail soft version to get a better result when the returned value is out of the window.

# The NegaScout Algorithm – MiniMax (1/2)

- Algorithm F4' (position p, value alpha, value beta, integer depth)

```
• determine the successor positions p_1, \ldots, p_b
• if b = 0 // a terminal node
     or depth = 0 // depth is the remaining depth to search
     or time is running up // from timing control
     or some other constraints are met // apply heuristic here
• then return f(p) else
  begin
      \triangleright m := -\infty // m is the current best lower bound; fail soft
         m := \max\{m, G4'(p_1, alpha, beta, depth - 1)\} // the first branch
         if m \geq beta then return(m) // beta cut off
      \triangleright for i := 2 to b do
      \triangleright 9: t := G4'(p_i, m, m + 1, depth - 1) // null window search
      \triangleright 10: if t > m then // failed-high
         11:
                   if (depth < 3 \text{ or } t > beta)
                   then m := t
                   else m := G4'(p_i, t, beta, depth - 1) // re-search
         13:
      \triangleright 14: if m \ge beta then return(m) // beta cut off
```

#### end

• return m

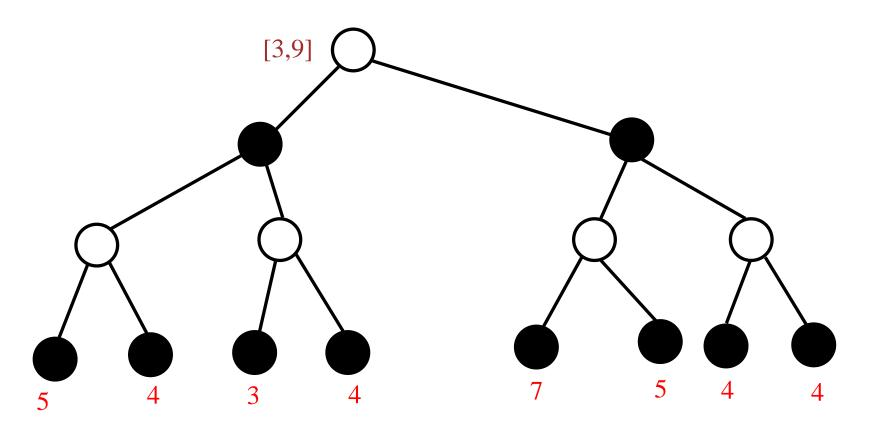
# The NegaScout Algorithm – MiniMax (2/2)

- Algorithm G4' (position p, value alpha, value beta, integer depth)
  - determine the successor positions  $p_1, \ldots, p_b$
  - if b=0 // a terminal node or depth=0 // depth is the remaining depth to search or time is running up // from timing control or some other constraints are met // apply heuristic here
  - then return f(p) else begin

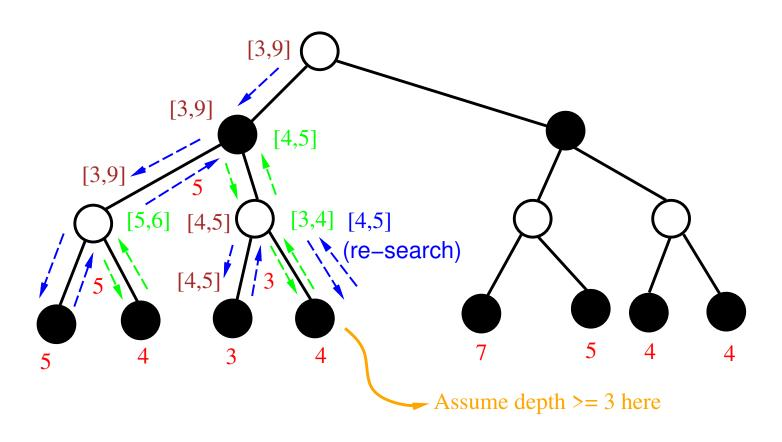
```
▷ m = ∞ // m is the current best upper bound; fail soft m := min{m, F4'(p₁, alpha, beta, depth - 1)} // the first branch if m ≤ alpha then return(m) // alpha cut off
▷ for i := 2 to b do
▷ 9: t := F4'(pᵢ, m - 1, m, depth - 1) // null window search
▷ 10: if t < m then // failed-low</li>
11: if (depth < 3 or t ≤ alpha)</li>
12: then m := t
13: else m := F4'(pᵢ, alpha, t, depth - 1) // re-search
▷ 14: if m ≤ alpha then return(m) // alpha cut off
```

• return m

# NegaScout – MiniMax version (1/2)



# NegaScout – MiniMax version (2/2)



## The NegaScout Algorithm

- Use Nega-MAX format.
- Algorithm F4 (position p, value alpha, value beta, integer depth)
  - determine the successor positions  $p_1, \ldots, p_b$
  - if b=0 // a terminal node or depth=0 //depth is the remaining depth to search or time is running up // from timing control or some other constraints are met // apply heuristic here
  - then return h(p) else

• return m

# Search behaviors (1/3)

- If the depth is enough or it is a terminal position, then stop searching further.
  - Return h(p) as the value computed by an evaluation function.
  - Note:

$$h(p) = \left\{ \begin{array}{ll} f(p) & \text{if depth of } p \text{ is 0 or even} \\ -f(p) & \text{if depth of } p \text{ is odd} \end{array} \right.$$

- Fail soft version.
- For the first child  $p_1$ , search using the normal alpha beta window.
  - line 9: normal window for the first child
    - $\triangleright$  the initial value of m is  $-\infty$ , hence  $-max\{alpha, m\} = -alpha$
    - ▶ m is the current best value
    - ▶ that is, equivalent to 9:  $t := -F4(p_i, -beta, -alpha, depth - 1)$ searching with the normal window  $\lceil alpha, beta \rceil$

# Search behaviors (2/3)

- For the second child and beyond  $p_i$ , i>1, first perform a null window search for testing whether m is the answer.
  - line 9: a null-window of [n-1,n] searches for the second child and beyond where  $n=max\{alpha,m\}+1$ .
    - ▶ m is best value obtained so far
    - ▶ alpha is the previous lower bound
    - $\triangleright$  m's value will be first set at line 12 because n = beta
    - $\triangleright$  The value of  $n = max\{alpha, m\} + 1$  is set at line 15.

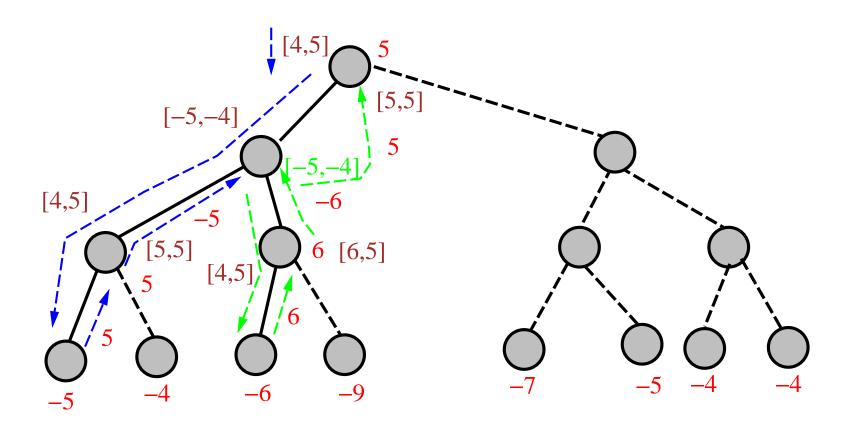
#### • line 11:

- $\triangleright$  If n = beta, we are at the first iteration.
- ▶ If depth < 3, we are on a smaller depth subtree, i.e., depth at most 2, NegaScout always returns the best value.
- ▶ If  $t \ge beta$ , we have obtained a good enough value from the failed-soft version to guarantee a beta cut.

# Search behaviors (3/3)

- For the second child and beyond  $p_i$ , i>1, first perform a null window search for testing whether m is the answer.
  - line 11: on a smaller depth subtree, i.e., depth at most 2, NegaScout always returns the best value.
    - ▶ Normally, no need to do alpha-beta or any enhancement on very small subtrees.
    - ▶ The overhead is too large on small subtrees.
  - line 13: re-search when the null window search fails high.
    - $\triangleright$  The value of this subtree is at least t.
    - $\triangleright$  This means the best value in this subtree is more than m, the current best value.
    - $\triangleright$  This subtree must be re-searched with the the window [t, beta].
  - line 14: the normal pruning from alpha-beta.

# **Example for NegaScout**



### Refinements

- When a subtree is re-searched, it is best to use information on the previous search to speed up the current search.
  - ullet Restart from the position that the value t is returned.
- Maybe want to re-search using the normal alpha-beta procedure.
- F4 runs much better with a good move ordering and some form of a transposition table which will be introduced later.
  - Order the moves in a priority list.
  - Reduce the number of re-searching's.

## **Performances**

- Experiments done on a uniform random game tree [Reinefeld 1983].
  - Normally superior to alpha-beta when searching game trees with branching factors from 20 to 60.
  - Shows about 10 to 20% of improvement.

### **Comments**

- Incooperating both SCOUT and alpha-beta.
- Used in state-of-the-art game search engines.
- The first search, though maybe unsuccessful, can provide useful information in the second search.
  - Information can be stored and then reused.
- Using TEST in SCOUT to do the first search because it visits less nodes than ALPHA-BETA.

## References and further readings

- \* J. Pearl. Asymptotic properties of minimax trees and game-searching procedures.  $Artificial\ Intelligence,\ 14(2):113-138,\ 1980.$
- \* A. Reinefeld. An improvement of the scout tree search algorithm.  $ICCA\ Journal$ , 6(4):4–14, 1983.